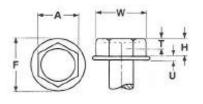
Hex Head Plastic Anchor Kit

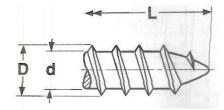
Product Specifications

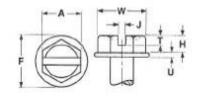


PRODUCT FEATURES

- Zinc Plated
- AISI 1016 1024 or equivalent Steel or Stainless Austenitic 18-8 Stainless Steel







					D	d					d		Hole	Sizes Type /	A&AB		
Screw Diameter		Theads Per Inch	Dan brak			Minor Diameter Type A		Major Diameter Type AB		Minor Diameter Type AB		Hole Diameter			Closest Drill Size To Mean Hole Diameter		
				Min	Max	Min	Max	Min	Max	Min	Max	Min	Mean	Max	Size	Diameter	
4	0.1120	n/a	24	n/a	n/a	n/a	n/a	.108	.114	.082	.086	.089	.096	.103	41	.096	
5	0.1250	n/a	20	n/a	n/a	n/a	n/a	.123	.130	.090	.094	.100	.107	.114	36	.1065	
6	0.1380	18	20	.136	.141	.096	.102	.132	.139	.099	.104	.108	.116	.124	32	.116	
7	0.1510	16	19	.152	.158	.108	.114	.147	.154	.109	.115	.120	.129	.138	30	.1285	
8	0.1640	15	18	.162	.168	.116	.123	.159	.166	.116	.122	.128	.138	.148	29	.136	
10	0.1900	12	16	.188	.194	.126	.133	.182	.189	.135	.141	.148	.159	.170	21	.159	
12	0.2160	11	14	.215	.221	.155	.162	.208	.215	.157	.164	.169	.182	.194	14	.182	
14	0.2420	10	n/a	.248	.254	.178	.185	n/a	n/a	n/a	n/a	n/a	n/a	n/a	5.5mm	0.2165	
1/4	.2500	n/a	14	n/a	n/a	n/a	n/a	.237	.246	.185	.192	.196	.211	.226	4	.209	
5/16	.3125	n/a	12	n/a	n/a	n/a	n/a	.306	.315	.236	.244	.251	.270	.289	- 1	.272	
3/8	.3750	n/a	12	n/a	n/a	n/a	n/a	.371	.380	.299	.309	.310	.333	.356	Q	.332	
ToleranceonLength					Up to 1	±0.03			Over	1"±0.05		ANSI B18.6.4					

Screw Diameter				A W Width Width Across Flats Corn ers		W	ļ l	Н		F	U		J		Т	
		Minimum Torsional Strength. Lb.	Phillips Bit Size			Across Corn	HeadHeight		Diameter of Washer		Thickness of Washer		Width of Slot		Depth of Slot	
		Steel Screws Only		Min	Max	Min	Min	Max	Min	Max	Min	Max	Min	Max	Min	Max
4	0.1120	13	1	.181	.188	.202	.049	.060	.225	.243	.011	.019	.031	.039	.025	.036
5	0.1250	18	2	n/a	n/a	n/a	n/a	n/a	n/a	n/a	n/a	n/a	n/a	n/a	n/a	n/a
6	0.1380	24	2	.244	.250	.272	.080	.093	.302	.328	.015	.025	.039	.048	.033	.046
7	0.1510	30	2	.244	.250	.272	.080	.093	.302	.328	.017	.029	.039	.048	.040	.054
8	0.1640	39	2	.244	.250	.272	.096	.110	.322	.348	.019	.031	.045	.054	.052	.066
10	0.1900	48	2	.305	.312	.340	.105	.120	.384	.414	.019	.031	.050	.060	.057	.072
12	0.2160	83	3	.305	.312	.340	.139	.155	.398	.432	.022	.039	.056	.067	.077	.093
14	0.2420	125	3	.367	.375	.409	.172	.190	.480	.520	.030	.050	.064	.075	.083	.101
1/4	.2500	142	3	.367	.375	.409	.172	.190	.480	.520	.030	.050	.064	.075	.083	.101
5/16	.3125	290	4	.489	.500	.545	.208	.230	.624	.676	.035	.055	.072	.084	.100	.122
3/8	.3750	590	4	.551	.562	.614	.270	.295	.720	.780	.037	.063	.081	.094	.131	.131

Material	AISI 1016 - 1024 or equivalent Steel or Stainless Austenitic 18-8 Stainless Steel
Heat Treatment	Quenched in liquid and tempered by reheating to 650°F minimum.
Surface Hardness	Steel: Rockwell C45 minimum
Case Depth	No. 6 diameter .002007 No. 8 - No. 12 .004009 1/4" and larger .005011
Core Hardness	Rockwell C28 - 38

Select MLHWHKIT for the Hex Washer Head Tapping Screw Assortment Kit

Warranty: See warranty information for more details.

All dimensions listed are nominal. MAINLINE® reserves the right to make product and material changes at any time without notice.

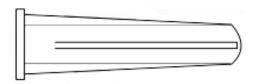
Hex Head Plastic Anchor Kit

Product Specifications



PRODUCT FEATURES

 Conical plastic anchors are designed for use with lightweight fixtures. They can be used in concrete, block and brick, as well as wallboard. Holding values in wallboard tend to be inconsistent. Plastic anchors are injection molded from an engineered plastic and designed to be used in conjunction with a sheet metal screw. Plastic anchors should not be used in overhead applications.



Screw Size	Length Of Anchor			Minimum Embedment Depth	Allowable Load Capacity											
		Flange Diameter	Drill Bit Size		2000 PSI Concrete			4000 PSI Concrete)PSI crete	Hollow Block		Brick			
					Tensil e (lbs.)	Shear (lbs.)	Tensil e (lbs.)	Shear (lbs.)	Tensil e (lbs.)	Shear (lbs.)	Tensile (lbs.)	Shear (lbs.)	Tensile (lbs.)	Shear (lbs.)		
6-8	3/4	19/64	3/16	3/4	45	55	55	60	55	60	35	45	20	45		
8-10	7/8	19/64	3/16	7/8	65	60	85	70	105	70	60	45	30	50		
10-12	1"	3/8	1/4	1"	90	70	140	90	160	90	70	55	55	65		
14-16	1-1/2	7/16	5/16	1-1/2	210	135	210	145	225	145	170	105	175	100		

Warranty: See warranty information for more details.

All dimensions listed are nominal. MAINLINE® reserves the right to make product and material changes at any time without notice.