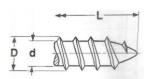
Pan Head Combo Plastic Anchor Kit

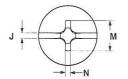
Product Specifications

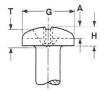


PRODUCT FEATURES

 Consists of Pan Head Tapping Screws, Blue Conical Plastic Anchors and Rotary Percussion Masonry Drill Bit







							D		d		D		d	Hole Sizes Type A&AB				
Screw Diameter		Theads Per Inch Type A	TheadsPer InchType AB	Major Diameter Type A		Minor Diameter Type A		Major Diameter Type AB		Minor Diameter Type AB		Hole Diameter			Closest Drill Size To Mean Hole Diameter			
				Min	Max	Min	Max	Min	Max	Min	Max	Min	Mean	Max	Size	Diameter		
4	0.1120	n/a	24	n/a	n/a	n/a	n/a	.108	.114	.082	.086	.089	.096	.103	41	.096		
5	0.1250	n/a	20	n/a	n/a	n/a	n/a	.123	.130	.090	.094	.100	.107	.114	36	.1065		
6	0.1380	18	20	.136	.141	.096	.102	.132	.139	.099	.104	.108	.116	.124	32	.116		
7	0.1510	16	19	.152	.158	.108	.114	.147	.154	.109	.115	.120	.129	.138	30	.1285		
8	0.1640	15	18	.162	.168	.116	.123	.159	.166	.116	.122	.128	.138	.148	29	.136		
10	0.1900	12	16	.188	.194	.126	.133	.182	.189	.135	.141	.148	.159	.170	21	.159		
12	0.2160	11	14	.215	.221	.155	.162	.208	.215	.157	.164	.169	.182	.194	14	.182		
14	0.2420	10	n/a	.248	.254	.178	.185	n/a	n/a	n/a	n/a	n/a	n/a	n/a	5.5mm	0.2165		
1/4	.2500	n/a	14	n/a	n/a	n/a	n/a	.237	.246	.185	.192	.196	.211	.226	4	.209		
5/16	.3125	n/a	12	n/a	n/a	n/a	n/a	.306	.315	.236	.244	.251 .270 .289		1	.272			
3/8	.3750	n/a	12	n/a	n/a	n/a	n/a	.371	.380	.299	.309	.310	.333	.356	Q	.332		
Tolerance on Length					Up to 1" ±0.03				Over	1"±0.05		ANSI B18.6.4						

		Minimum Torsional		B B			3	ļ	1		J	, and a	4		VI	G	N
Carrent	Screw Diameter		Phillips Bit	Recess Penetration Gaging Depth		Head Diameter		Head Height		SlotWidth		Slot Depth					
ScrewL			Size											Diameter		Depth	Width
				Min	Max	Min	Max	Min	Max	Min	Max	Min	Max	Min	Max	Min	Max
4	0.1120	13	1	.053	.071	.205	.219	.070	.080	.031	.039	.030	.040	.109	.122	.019	.078
5	0.1250	18	2	n/a	n/a	.231	.245	.079	.089	.035	.043	.034	.045	.145	.158	.028	.083
6	0.1380	24	2	.055	.080	.256	.270	.087	.097	.039	.048	.037	.050	.153	.166	.028	.091
7	0.1510	30	2	.064	.089	.281	.296	.096	.106	.039	.048	.041	.054	.163	.176	.029	.100
8	0.1640	39	2	.071	.097	.306	.322	.105	.115	.045	.054	.045	.058	.169	.182	.030	.108
10	0.1900	48	2	.089	.113	.357	.373	.122	.133	.050	.060	.053	.068	.186	.199	.031	.124
12	0.2160	83	3	.098	.124	.407	.425	.139	.151	.056	.067	.061	.077	.246	.259	.034	.141
14	0.2420	125	3	n/a	n/a	n/a	n/a	n/a	n/a	n/a	n/a	n/a	n/a	n/a	n/a	n/a	n/a
1/4	.2500	142	3	.118	.144	.473	.492	.162	.175	.064	.075	.070	.087	.268	.281	.036	.161
5/16	.3125	290	4	n/a	n/a	.594	.615	.203	.218	.072	.084	.085	.106	.337	.350	.059	.193
3/8	.3750	590	4	n/a	n/a	.716	.740	.244	.261	.081	.094	.100	.124	.376	.389	.065	.233

Material	AISI 1016 - 1024 or equivalent Steel or Stainless Austenitic 18-8 Stainless Steel							
Heat Treatment	Quenched in liquid and tempered by reheating to 650°F minimum.							
Surface Hardness	Steel: Rockwell C45 minimum							
Case Depth	No. 6 diameter.002007 No. 8 - No. 12 .004009 1/4" and larger .005011							
Core Hardness	Rodwell C28 - 38							

Warranty: See warranty information for more details.

All dimensions listed are nominal. MAINLINE® reserves the right to make product and material changes at any time without notice.

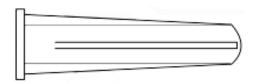
Pan Head Combo Plastic Anchor Kit

Product Specifications



PRODUCT FEATURES

 Conical plastic anchors are designed for use with lightweight fixtures. They can be used in concrete, block and brick, as well as wallboard. Holding values in wallboard tend to be inconsistent. Plastic anchors are injection molded from an engineered plastic and designed to be used in conjunction with a sheet metal screw. Plastic anchors should not be used in overhead applications.



	Length Of Anchor							I	Allowabl	e Load Ca	apacity			
Screw Size		Flange Diameter	Drill Bit Size	Minimum Embedment Depth	ment 2000 PSI		4000 PSI Concrete		6000 PSI Concrete		Hollow Block		Brick	
	Anonor			Борит	Tensil	Shear	Tensil	Shear	Tensil	Shear	Tensile	Shear	Tensile	Shear
					e (lbs.)	(lbs.)	e (lbs.)	(lbs.)	e (lbs.)	(lbs.)	(lbs.)	(lbs.)	(lbs.)	(lbs.)
6-8	3/4	19/64	3/16	3/4	45	55	55	60	55	60	35	45	20	45
8-10	7/8	19/64	3/16	7/8	65	60	85	70	105	70	60	45	30	50
10-12	1"	3/8	1/4	1"	90	70	140	90	160	90	70	55	55	65
14-16	1-1/2	7/16	5/16	1-1/2	210	135	210	145	225	145	170	105	175	100

Warranty: See warranty information for more details.

All dimensions listed are nominal. MAINLINE® reserves the right to make product and material changes at any time without notice.