Orion 1.1/1.6 Dual Flush 12" Round, Standard Height (ADA), Toilet Combination, Top Flush

Product Specifications

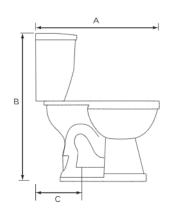
Features

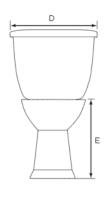
- · Grade A Vitreous China
- · Round, Standard Height of 15-1/2"
- 2" Fully Glazed Trapway
- · Siphon Jet Action Flushing
- Low Consumption of 1.1/1.6 GPF
- 12" Rough-In
- · Top Flush Activator in Chrome
- · Available in White
- Mainline Toilet Seat Sold Separately

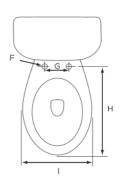
Certifications

- IAPMO cUPC
- US EPA WaterSense
- ASME A112.19.2
- CSA B45.1-18















To Submit	Bowl	Tank	Α	В	С	D	E	F	G	Н	1
	MLS10011	MLS10421	27-3/4"	31-1/3"	12"	18-1/3"	15-1/2"	1/2"	5-1/2"	16-1/2"	14-3/8"



All dimensions listed are nominal. Mainline® reserves the right to make product and material changes at any time without notice.

Orion 1.1/1.6 Dual Flush 12" Elongated Comfortable Height (ADA), Toilet Combination, Top Flush





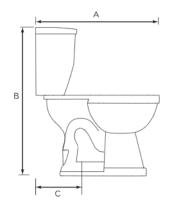
Features

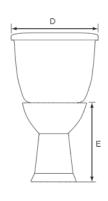
- · Grade A Vitreous China
- Elongated, ADA Comfortable Height of 17"
- 2" Fully Glazed Trapway
- Siphon Jet Action Flushing
- Low Consumption of 1.1/1.6 GPF
- Tank Equipped with Fluidmaster[™] 400A Ballcock
- 12" Rough-In
- · Top Flush Activator in Chrome
- · Available in White
- · Mainline Toilet Seat Sold Separately

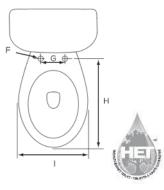
Certifications

- IAPMO cUPC
- US EPA WaterSense
- ASME A112.19.2
- ADA ANSI A117.1















To Submit	Bowl	Tank	Α	В	С	D	E	F	G	Н	ı
	MLS10008	MLS10421	29-1/3"	32-5/8"	12"	18-1/8"	17"	1/2"	5-1/2"	18-1/2"	14-1/2"



All dimensions listed are nominal. Mainline® reserves the right to make product and material changes at any time without notice.

Orion 1.1/1.6 Dual Flush 12" Elongated, Standard Height, Toilet Combination, Top Flush

Product Specifications



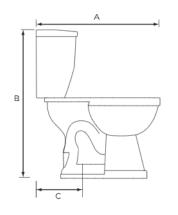
Features

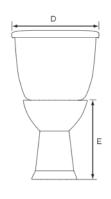
- · Grade A Vitreous China
- Elongated, Standard Height of 15-1/2"
- 2" Fully Glazed Trapway
- · Siphon Jet Action Flushing
- Low Consumption of 1.1/1.6 GPF
- 12" Rough-In
- · Top Flush Activator in Chrome
- Available in White
- · Mainline Toilet Seat Sold Separately

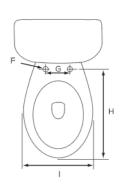
Certifications

- IAPMO cUPC
- US EPA WaterSense
- ASME A112.19.2















To Submit	Bowl	Tank	Α	В	С	D	E	F	G	н	ı
	MLS10010	MLS10421	29-3/4"	31-1/3"	12"	18-1/8"	15-1/2"	1/2"	5-1/2"	18-1/2"	14-3/8"



All dimensions listed are nominal. Mainline® reserves the right to make product and material changes at any time without notice.